Investor Presentation

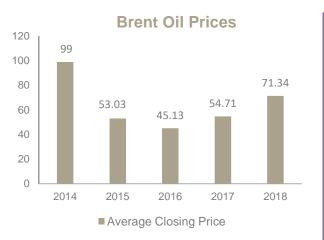
Q2, 2019

www.daralarkan.com

DAR AL ARKAN دار الأركـــــان	Table of Contents
Content	Page No.
1. Macro Economic Overview & KSA Real Estate Market	3
2. Overview of Dar Al Arkan	6
3. Financial Performance Overview	10
4. Overview of Assets Portfolio	14
5. Appendix	18

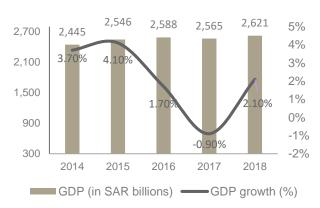
1. Macro Economic Overview & KSA Real Estate Market

The Government is committed to drive the economy. It has announced the largest ever budget of SAR 1.1 trillion for 2019 keeping the objectives of Vision 2030 in focus. This, along with opening of the economy for business, is expected to boost and diversify the economy.



- Brent oil prices are currently around \$64.0 pb and the year-to date average stands at \$65.4 pb.
- In a recent OPEC (and non-OPEC) meeting, an extension to the voluntary output reduction agreement was confirmed until March 2020
- OPEC revealed a modest level of global oil demand growth for 2020, in its latest monthly oil report. According to the organization, next year to witness growth of 1.14 million barrels per day

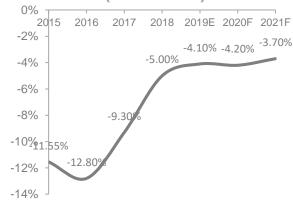




- Driven by SAR 246 bn of capital expenditure (+ 22.2%) and accounting for 20% of total govt. spend 2.3% GDP growth forecast in 2019.
- SAR 313 bn i.e., 1/3rd of total revenues in 2019 forecast to come from non-oil revenues
- Increase in job reservations for Saudis is leading to increase in Saudi employment, especially women, which is improving spending power and boosting the economic growth.
- Focus on the following areas will further improve and diversify the economy in the long term:
 - Increase in religious tourism from c. 21 mn a year in 2017 to c. 37 mn by 2030.
 - Increasing home ownership among Saudi nationals to 60% by 2020 and 70% by 2030 supported by SAR 120 billion mortgage fund

 this will particularly benefit the real estate sector

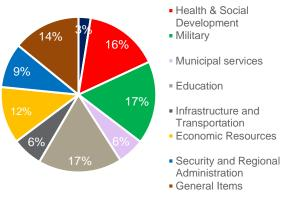
Continued Reduction In Deficit (as% of GDP)



 Government initiatives since 2017 to bridge the deficit through levy of expat tax, VAT etc., is continuing with further increases in 2019.

Budget Allocation 2019

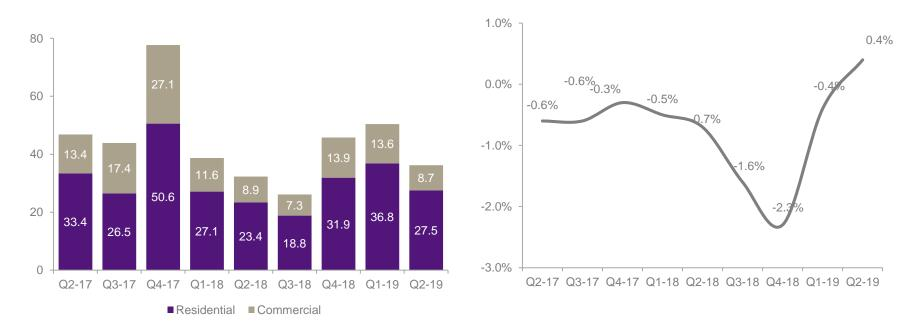
Public Administration



Over 7% rise in budget expenditure for 2019



KSA Real Estate Price Index (QoQ)



- Recovery of Real Estate market continues. Residential segment witnessed a growth of 18% on YoY basis with an overall growth of 12% in Real Estate sector.
- Over YTD 2019, residential segment witnessed a strong growth of 27% with an overall growth of 22% in Real Estate sector.
- After a gap of 2 years, the Real Estate Price Index has turned positive at 0.4%.

2. Overview of Dar Al Arkan

がなが

Prudent Real Estate Acquisition Strategies Paying Off

In soft market conditions, management's rigorous acquisition policies are proving their worth allowing the company to continually

- generate decent levels of liquidity
- at reasonable margins (especially in light of shorter holding periods)

In Q2 2019, DAAR generated revenues of SAR 928 mn and gross profits of SAR 202 mn.

Proven Ability To Execute Large Scale Projects

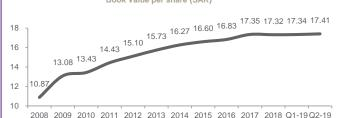
Dar Al Arkan has developed some of the largest communities in Saudi Arabia including Ishbilya and Parisiana. Its Al Qasr Mall is among the largest shopping malls in Riyadh. Cinema multiplex with 15 screens (largest in KSA) opened in March 2019.

DAAR currently has 12.4 mn sqm land under development which includes projects such as Shams Ar-Riyadh, Shams Al Arous & Juman in KSA. It has also moved into vertical development with the I Love Florence project in Dubai.

Strong Financial Position

DAAR maintains a strong balance sheet with SAR 6.8 bn in cash and receivables, against total debt of SAR 5.7 bn.

Despite carrying assets at cost, the 60% rise in book value of shares over last decade is reflective of the company's rising financial strength.



Book Value per share (SAR)

Experienced Management With Good Corporate Governance

DAAR has a Board with wealth of experience in Real Estate and a Management team with extensive experience in executing large scale projects in KSA and internationally.

Diversification

DAAR's strategy is to generate revenue from a diversified portfolio of development projects and also grow income producing assets.

Leased Portfolio

Company is pursuing the process for separately listing its leased portfolio. Financial advisors and lawyers are onboard and discussions with regulators are ongoing.

Government Support To Develop Local Real Estate Sector

Real Estate sector remains a priority for the Saudi government, driven by multiple initiatives launched by MOH, the support of SAMA through increasing LTV for housing and via PIF which is initiating trophy mega real estate projects across the Kingdom.

Government is seeking public private partnership with local real estate developers to develop affordable housing. DAAR is also looking at some opportunities to work with the Govt. under this program.



Revenues (LTM) -58%	EBITDA (LTM) -54%	Investment in Development Properties (LTM) +116%
SAR 3,585 mn (At Q2 2018 : SAR 8,496 mn)	SAR 724 mn (At Q2 2018 : SAR 1,573 mn)	SAR 4,282 mn (At Q2 2018 : SAR 1,981 mn)

Cash and Bank	Gross Debt/ Capitalization	Book Value Per Share
SAR 3,472 mn	23.3%	SAR 17.41
(Q2 2018: SAR 4,938 mn)	(Q2 2018:26.5%)	(Q2 2018: SAR 17.25)

Dar Al Arkan Real Estate Assets

 DAAR's total Real Estate Properties as per the financial statements is SAR 16.8 bn.

Real Estate Properties Break up - SAR bn

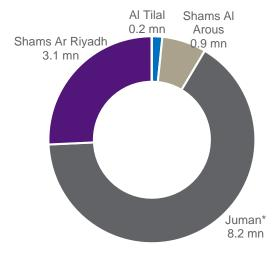
Investments in Lands, 9.9 (9.7 in Q1-19) 59% 10% Investment Properties, 5.2 (5.3 in Q1-19) Investment Properties, 1.7 (1.7 in Q1-19)

*Project Lands & Properties along with Investments in Lands are clubbed together as "Development Properties" in financial statements.

• Real Estate Properties are carried at historical cost.


 DAAR has a strong pipeline of projects across the Kingdom totaling 12.4 mn sqm.

Projects Lands Break up (Sqm)

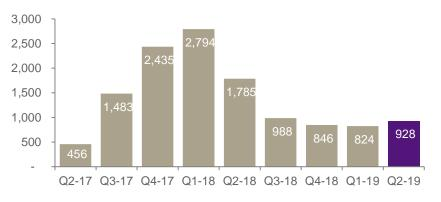


*DAAR holds 18% share in Juman

- DAAR's strategy is to increase retail sales with the objective of generating superior margins.
- DAAR is developing and selling residential plots, villas, apartments and commercial mix-use properties.
- Currently, sales comprise of off-plan sales and finished properties.



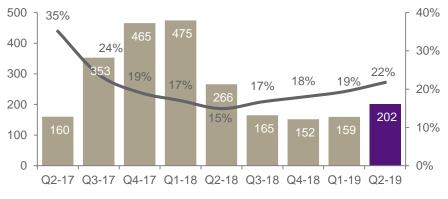
Financial Performance – Q2 2019 Profitability



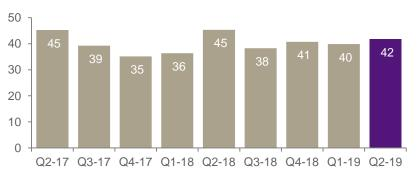
Quarterly Revenues (SAR mn)

Revenues increased by 13% QoQ and decreased by 48% YoY.

Gross Profit (SAR mn) & Margin (%)



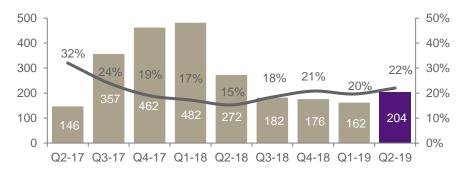
Gross profit increased by 27% QoQ and decreased by 24% YoY.



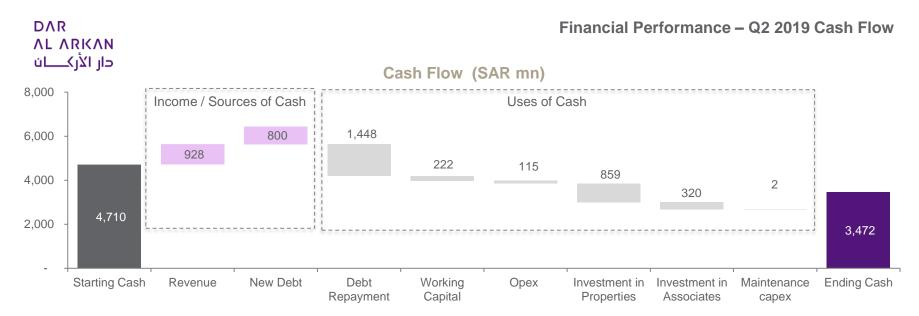
SG&A (SAR mn)

SG&A remained flat QoQ.

EBITDA (SAR mn) & EBITDA Margin (%)

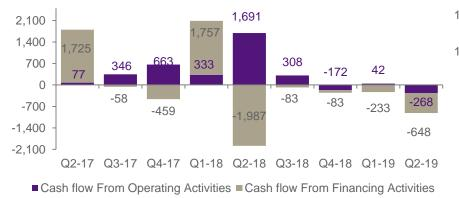


 EBITDA increased by 26% QoQ primarily due to higher revenue with increased gross margin and decreased by 25% YoY due to lower sales inspite of higher gross margin.

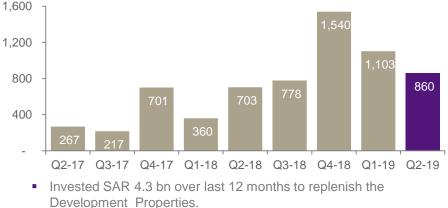


- DAAR's liquidity position remains robust even after repaying Sukuk VII on maturity.
- Strong cash position enabled
 - investments of SAR 0.86 bn in Development properties.
 - Increasing ownership of AI Khair Capital from 34% to 42% by investing SAR 0.32 bn (AKC increased its share capital by SAR 700 m).

Activity wise Quarterly Cash Flow (SAR mn)



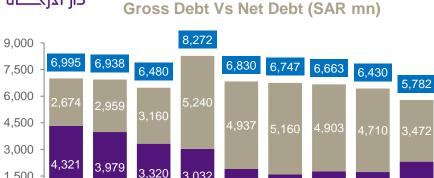
Investment in Development Properties (SAR mn)



DAR **ΛL ΛRKΛN** دار الأركـــــان

1,500

0



1,892

1.760

Q4-18

1.586

Q3-18

■Net Debt ■Cash Gross Debt

1,721

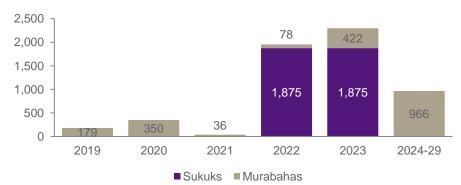
Q1-19 Q2-19

2,310

3.032

Q2-17 Q3-17 Q4-17 Q1-18 Q2-18

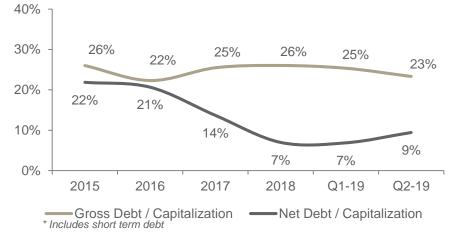
 Gross debt reduced by 0.65 bn in the guarter and is at the lowest level in last 2.5 years.



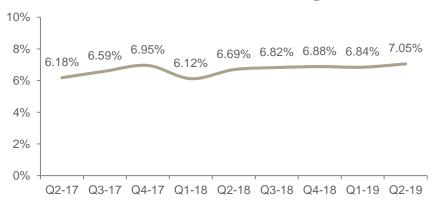
Debt Maturity Profile (SAR mn)

- Next 9 years maturities are well spread over allowing for prudent cash management.
- Cash balance of SAR 3.5 bn is sufficient to cover repayments till end 2022.

Debt* / Capitalization



Gross Debt/Capitalization continues to improve due to repayments



Effective Cost of Funding

. Overview of Assets Portfolio

Residential & Commercial Development Projects

Riyadh Projects



- Situated in the Al-Ammariyah district (King Khalid Road), part of the growing northwest corridor of Riyadh, Shams ArRiyadh is close to the heart of the city.
- Total project land area is 5.0 mn sqm (out of which 1.8 mn sqm was sold to SABIC who have since developed housing for their staff) and is located just 19 km from KKI Airport and 9 km from King Abdullah Financial Center.
- Off plan land plot sales in Zone 4B started in Q2 2018 upon receipt of WAFI approval. So far, 177 plots are sold which includes bookings
- Infra contract award is in progress
- Discussions ongoing with consultants for design of commercial zone along KK road

Key Facts – 4B:

Gross Land	550k sqm
Saleable Plots	257k sqm
Residential Plots	208 plots

Jeddah Projects



- The site is situated 12 kms from CBD directly off the 6 lane Palestine Road which connects Arous with the Jeddah city center (CBD).
- The site can be accessed via this road from CBD, Central Jeddah, the North and southern parts of the city and the airport.
- Evaluation of upgrade of electrical infrastructure work in process
- Evaluation of Housing proposal for MOH in process

Kev Facts:

(Gross Land)

Lot Size

GI A

Land Plots for Sale

Retail Strip Development:

Eastern Province Projects



- The project is located in the Eastern Province overlooking Tarout Bay.
- The project aims to be the new hub for this fast growing area, becoming a waterfront luxury residential, leisure and MICE destination with hospitality projects catering for the upper middle to the upper-upper luxury segments. Juman will also include other commercial components.
- Phase 1 consisting of very shallow reclamation development for a resort is planned to start in 2020
- High & Best Use (HBU) study from external consultants has been completed and review is under progress.

Key Facts:

Land Area	8.2 mn mixed use land
DAAR Role	Master Developer
DAAR Holding	18% in JV

I Love Florence, Dubai



- The I Love Florence Tower project is located in the Business Bay area of Dubai, with a value of SAR 805 mn (US\$ 215 mn)
- It is a 34 storied tower and is fully designed by Roberto Cavalli's heritage and love for Florence.
- Launch of sales of the project started in Q4 2017 in Dubai, followed by January launch in KSA.
- 47% of launched units have been sold on off plan
- Vertical construction package has been awarded to contractor

Key Facts:

Saleable (GFA)	42,000 sqm
Project value	SAR 805 mn
Number of Units	452
Number of Stories	34

862k sqm

55,000 sqm

31,000 sqm

Portfolio Summary – Completed Residential Properties

Parisiana South



- Located in Riyadh city and easily accessed through King Fahad Road and major highways.
- Refurbished apartments with luscious landscape.
- Water feature installation surrounded by cafes, restaurants and shops.
- Private gym for men and women.
- Hand over of MOH Apartments initiated

Parisiana Living



- Located in Riyadh city and easily accessed through King Fahad Road, Parisiana Living is a focal investment location with access to all destinations; government departments, schools, big hospitals, and major shopping centers.
 - Refurbishment of community street lights in progress
 - Renovation of villas and the surroundings has been completed.
 - Supply & installation of access gates has been done.

Naeem Eljiwar



- Located within the boundary of the Prophet's Mosque featuring vast ambiances and first-class services that offer comfort and luxury life to the residents.
 - Villas of multiple design featuring variety of styles, interior designs and exclusive vanguard gardens.
 - Renovation of villas and the surroundings has been done.

Al-Qasr Mall, Riyadh

Land Area	61,949 m²
Built up Area	220,202 m ²
Gross Leasable Area	78,958 m²
No. of floors	3 Leasable Floors plus two parking

Latest Activity:

- 90% occupancy achieved
- Cinema multiplex with 15 screens opened in March 2019.
- Bowling activity fully operational now.
- Discussion under way to open MAF Magic Planet with trampoline.
- Extending retail bazar activities to increase footfall.



Al-Qasr Apartments and Villas, Riyadh

GLA	200,000 m ²
Apartments	815

Latest Activity: 95% plus leased.



Azizia Towers, Makkah

GLA	41,720 m ²
# Leasable Units	305
# Leasable Floors	12

Latest Activity: 100% leased to King Abdullah Medical City (Government).





SAR in 000s	FY 2017	FY 2018	H1 2018	H1 2019	Q2 – 2018	Q2 - 2019
Revenue	4,734,682	6,412,265	4,578,713	1,751,526	1,784,800	927,848
Cost of revenue	(3,620,672)	(5,355,114)	(3,837,928)	(1,390,522)	(1,518,626)	(726,128)
Gross profit	1,114,010	1,057,151	740,785	361,004	266,174	201,720
%	23.5%	16.5%	16.2%	20.6%	14.9%	21.7%
Operating expenses	(157,106)	(160,753)	(81,700)	(81,695)	(45,352)	(41,845)
Operating profit	956,906	896,396	659,085	279,309	220,822	159,875
%	20.2%	14.0%	14.4%	15.9%	12.4%	17.2%
Income from Associates	20,604	15,432	1,261	(698)	(362)	759
Depreciation & amortization	(4,896)	(8,189)	(3,818)	(4,424)	(2,002)	(2,232)
EBIT	972,614	903,639	656,528	274,187	218,458	158,402
%	20.5%	14.1%	14.3%	15.7%	12.2%	17.1%
Other income	36,722	129,866	58,711	64,960	34,628	32,367
Finance cost	(441,523)	(511,652)	(264,245)	(236,103)	(141,699)	(113,892)
PBT	567,811	521,855	450,994	103,044	111,387	76,877
%	12.0%	8.1%	9.8%	5.9%	6.2%	8.3%
Zakat	(14,443)	(13,046)	(11,275)	(2,576)	(2,785)	(1,922)
Net Income	553,368	508,809	439,720	100,468	108,602	74,955
%	11.7%	7.9%	17.9%	5.7%	6.1%	8.1%
EBITDA	1,086,112	1,111,861	753,969	366,058	272,459	204,267
%	22.9%	17.3%	16.5%	20.9%	15.3%	22.0%

SAR in 000s	FY 2017	FY 2018	Q2 – 2018	Q2 - 2019
Investment properties, net	3,290,010	1,693,141	3,254,929	1,673,459
Long-term development properties	14,751,565	14,148,262	12,017,631	14,749,018
Property and equipment, net	70,925	83,085	83,187	80,714
Investment in associates and joint ventures	811,189	826,621	812,450	1,145,923
Other assets	1,950	2,511	2,776	2,006
Total non-current assets	18,925,639	16,753,620	16,170,973	17,651,120
Short-term development properties	122,675	349,329	116,611	340,618
Trade receivables and others	4,033,325	4,740,877	5,308,320	4,489,985
Cash and cash equivalents	3,159,666	4,903,491	4,937,628	3,471,855
Total current assets	7,315,666	9,993,697	10,362,559	8,302,458
TOTAL ASSETS	26,241,305	26,747,317	26,533,532	25,953,578
Borrowing-long-term maturity portion	4,720,334	4,731,167	4,896,167	5,283,556
End of service indemnities	21,961	19,011	21,393	20,125
Total non-current liabilities	4,742,295	4,750,178	4,917,560	5,303,681
Borrowing-Short-term maturity portion	1,678,648	1,849,623	1,832,779	432,814
Trade payables and others	537,142	885,355	594,866	879,840
Zakat provision	549,670	556,828	555,057	531,442
Total current liabilities	2,765,460	3,291,806	2,982,702	1,844,096
Total liabilities	7,507,755	8,041,984	7,900,262	7,147,777
Share capital	10,800,000	10,800,000	10,800,000	10,800,000
Statutory reserve	1,058,720	1,109,601	1,058,720	1,109,601
Retained earnings	6,874,830	6,795,732	6,774,550	6,896,200
Total shareholders' equity	18,733,550	18,705,333	18,633,270	18,805,801
TOTAL LIABILITIES AND SHAREHOLDERS' EQUITY	26,241,305	26,747,317	26,533,532	25,953,578

Appendix III – Statement of Cash Flows

SAR in 000s	FY 2017	FY 2018	H1 - 2018	H1 - 2019
Profit before Zakat	567,811	521,855	450,995	103,044
Adjustments for:				
Depreciation & Amortization	76,775	78,355	38,898	27,416
End of service indemnities	5,129	4,122	2,091	1,933
Finance costs	441,523	511,652	264,244	236,103
Share of net profit from associates and joint ventures	(20,604)	(15,432)	(1,261)	698
Operating cash flow before WC movements	1,070,634	1,100,552	754,967	369,194
Development properties - net	2,227,035	1,903,999	2,739,998	(592,045)
Trade receivables and others	(1,450,347)	(707,552)	(1,274,995)	250,892
Other assets	(1,122)	(561)	(826)	0
Trade payables and others	7,421	348,213	57,724	(5,515)
Cash from operations	1,853,621	2,644,651	2,276,868	22,526
Finance costs	(408,673)	(474,207)	(244,537)	(219,267)
Zakat paid	(2,267)	(5,888)	(5,888)	(27,962)
End of service indemnities paid	(6,175)	(4,098)	(2,659)	(819)
Cash flow from operating activities	1,436,506	2,160,458	2,023,784	(225,522)
Investment in associates	0	0	0	(320,000)
Investment properties	0	(648)	0	(2,805)
Purchase of property and equipment (net)	(9,690)	(20,348)	(16,079)	(2,053)
Net cash flow from investing activities	(9,690)	(20,996)	(16,079)	(324,858)
Long term borrowings	1,150,762	144,363	310,257	(881,256)
Dividend	0	(540,000)	(540,000)	0
Net cash flow from financing activities	1,150,762	(395,637)	(229,743)	(881,256)
Increase / (decrease) in cash and cash equivalents	2,577,578	1,743,825	1,777,962	(1,431,636)
Cash and cash equivalents, beginning of the period	582,088	3,159,666	3,159,666	4,903,491
Cash and cash equivalents, end of the period	3,159,666	4,903,491	4,937,628	3,471,855



THIS PRESENTATION IS NOT FOR PUBLICATION, RELEASE OR DISTRIBUTION, DIRECTLY OR INDIRECTLY, INTO AUSTRALIA, CANADA, JAPAN OR THE UNITED STATES.

THIS PRESENTATION IS NOT AN OFFER OR SOLICITATION OF AN OFFER TO BUY OR SELL SECURITIES. IT IS SOLELY FOR USE AT AN INVESTOR PRESENTATION AND IS PROVIDED AS INFORMATION ONLY. THIS PRESENTATION DOES NOT CONTAIN ALL OF THE INFORMATION THAT IS MATERIAL TO AN INVESTOR.

The securities mentioned herein have not been, and will not be, registered under the U.S. Securities Act of 1933, as amended (the **Securities Act**) nor with any securities regulatory authority of any state or other jurisdiction in the United States and may not be offered or sold in the United States or sold to, or for the account or benefit of U.S. persons (as such term is defined in Regulation S under the Securities Act) except pursuant to an exemption from, or in a transaction not subject to, the registration requirements of the Securities Act. No public offer of, or registration of any part of, the securities mentioned herein is being made in the United States.

This announcement is not being made, and this announcement has not been approved, by an authorised person for the purpose of section 21 of the Financial Services and Markets Act 2000 (the **FSMA**). Accordingly, this communication is not being distributed to, and must not be passed on to the general public in the United Kingdom. This communication is directed solely at (i) persons outside the United Kingdom, (ii) investment professionals falling within Article 19(5) of the Financial Services and Markets Act 2000 (Financial Promotion) Order 2005 as amended (the **Order**), (iii) high net worth entities, and other persons to whom it may lawfully be communicated, falling within Article 49(2)(a) to (d) of the Order and (iv) any other persons to whom it may otherwise be lawfully distributed in accordance with the Order (all such persons in (i)-(iv) above being **relevant persons**). Any investment activity to which this communication or any of its contents. This communication does not constitute an offer of securities to the public in the United Kingdom pursuant to an exception contained in the FSMA in connection with offers to a restricted category of qualified investors.

This presentation is provided for information purposes and is intended for your use only. The provision of information is not based on your individual circumstances and should not be relied upon as an assessment of suitability for you of a particular product or transaction. Even if we possess information as to your objectives in relation to any transaction or series of transactions, this will not be deemed sufficient for any assessment of suitability for you of any transaction or series of transactions. Any person considering the purchase of the securities described herein must inform himself independently based solely on the prospectus in relation to such securities (including any supplement thereto) available when orders are confirmed before taking any investment decision.

This presentation contains data compilations, writings and information that are proprietary and protected under copyright and other intellectual property laws, and may not be redistributed or otherwise transmitted by you to any other person for any purpose.

This presentation may contain "forward-looking" information. Such information may include, but is not limited to, projections, forecasts or estimates of cash flows, yields or return, scenario analyses and proposed or expected portfolio composition. Any forward-looking information is based upon certain assumptions about future events or conditions and is intended only to illustrate hypothetical results under those assumptions (not all of which are specified herein or can be ascertained at this time). When evaluating any forward looking information you should understand the assumptions used and, together with your independent advisors, consider whether they are appropriate for your purposes. Any estimates and opinions included herein constitute judgments as of the date hereof and are subject to change without any notice.

This presentation does not disclose all the risks and other significant issues related to an investment in any securities/transaction. Prior to transacting, potential investors should ensure that they fully understand the terms of any securities/transaction and any applicable risks. This document is not a prospectus for any securities and does not contain an offer to sell any securities. Investors should only subscribe for any securities on the basis of information in the relevant prospectus and term sheet, including (without limitation) the risks described in the relevant prospectus, and not on the basis of any information provided herein. The merits or suitability of any securities to any investor's particular situation should be independently determined by such investor. Any such determination should involve, inter alia, an assessment of the legal, tax, accounting, regulatory, financial, credit and other related aspects of any securities.

This presentation is strictly private and confidential and may not be taken away, reproduced or further distributed to any other person or published, in whole or in part, for any purpose.

By accepting this document you will be taken to have represented, warranted and undertaken that (i) you are a person to whom this presentation may be given (as described above); (ii) you have read and agree to comply with the contents of this notice; and (iii) you will treat and safeguard as strictly private and confidential all such information and take all reasonable steps to preserve such confidentiality.

Thank you

Investor Relations Riyadh – Saudi Arabia Tel: +966 11 206 9888 Ext:1670 ir@alarkan.com